Brushless DC Gearmotor

42BLF PAG Series

BLDC Motor with Planetary Gear Box

General Specifications

Winding Type	Sta						
Hall Effect Angle	12						
Insulation Class	В						
Ambient Temperature Range	-2(
Insulation Resistance	10						
Dielectric Strength	60						
Customized solutions on request.							

Star 120°C Electrical Angle B -20°C ~ +50°C 100 MΩ Min. 500 VDC 600 VAC 1 minute



Hetai Motor

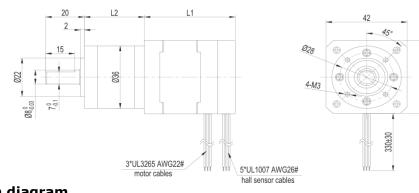
Electrical Specifications

Model	Number of Poles	Number of Phases	Rated Voltage	Rated Speed	Rated Torque	Rated Current	Output Power	Body Length	Mass
			VDC	RPM	Nm	A	W	L1(mm)	kg
42BLF01AG	8	3	24	4000	0.063	2.0	26	47	0.33
42BLF02AG	8	3	24	4000	0.125	3.5	52	63	0.48
42BLF03AG	8	3	24	4000	0.188	6.0	78	79	0.79

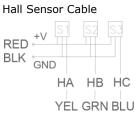
Gear Box Data

Reduction Ratio	4	5	13	19	27	51	71	100	139	
Exact Reduction Ratio	$3\frac{12}{17}$	$5\frac{2}{11}$	$13\frac{212}{289}$	$19\frac{38}{187}$	$26\frac{103}{121}$	$50\frac{4397}{4913}$	$71\frac{524}{3197}$	$99\frac{1044}{2057}$	$139\frac{184}{1331}$	
Number of Gear Train	1 2			3						
Max. Permissible Torque		2	2.5			3				
Moment Permissible Torque	4	4	5			6				
Gear Box Length(L2) mm	3	1	39				46.5			

Mechanical Dimensions



Connection diagram



Wiring Cable

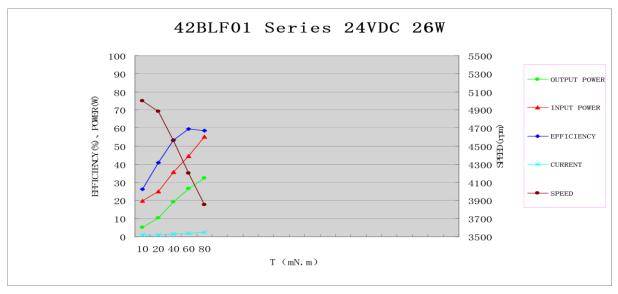


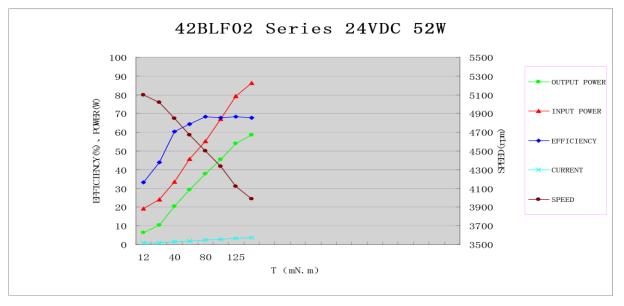
Note: Hall Sensor Power Supply voltage +5 to +20 VDC

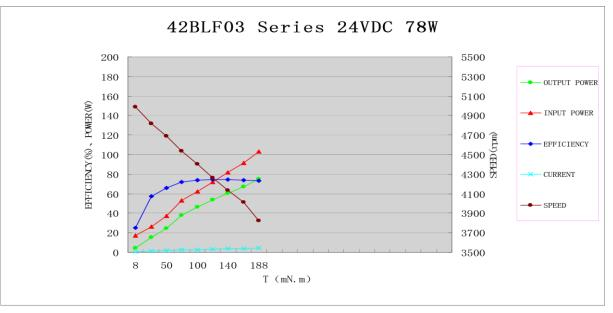


The specifications are believed to be accurate and reliable. However, the suitability has to be determined for a specific application. Specifications are subject to change without notice.

Brushless DC Gearmotor









The specifications are believed to be accurate and reliable. However, the suitability has to be determined for a specific application. Specifications are subject to change without notice.